

# Using Voicemail - MultiLine for Intune Android

Last Modified on 11/22/2023 3:23 pm EST

Read this to set up your voicemail. Learn how to record your voicemail greeting and listen to voicemails.

### **Overview**

The MultiLine application provides you a separate voicemail to use for your business calling. You have three options: the default message, a custom message, and a message that includes audio of you speaking your name.

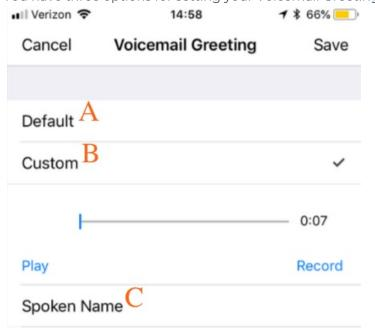
## Before you start

- You need to be connected to the internet when updating your Voicemail greeting.
- Your organization can turn off voicemail features. If so, you may not see all the options described here.

## **Record your Voicemail greeting**

Use Voicemail Greeting from the Settings menu to set up a voicemail greeting.

- 1. Tap the **menu icon**: in the bottom right (iOS) or upper right-hand corner (Android).
- 2. Tap Settings.
- 3. Tap Voicemail Greeting.
- 4. You have three options for setting your Voicemail Greeting:



A. **Default:** This application comes with a default setting that callers will hear when leaving a voicemail. For an example MultiLine number "+15555555555", the greeting is "You have reached +15555555555, please leave your message after the tone".

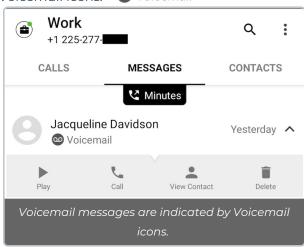


- B. **Custom:** Allows the user to set a customized voicemail greeting. Once you have recorded a voicemail greeting, you can hit **Play** to listen to it, or **Record** if you want to re-do it. This can be done or redone at any time.
- C. **Spoken Name:** Allows the user to record their name. Once you have recorded your name, you can hit **Play** to listen to it, or **Record** if you want to re-do it. This can be done or redone at any time.

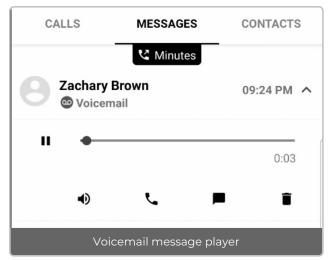
### Listen to Voicemails

Your voicemail messages appear alongside SMS messages in Messages. Tap a voicemail message to open the message in the voicemail message player.

1. Go to the **Messages** tab and find a Voicemail message. *Voicemail messages are indicated by Voicemail icons.* • Voicemail



2. Tap the menu down arrow to expose the options, then tap Play.



- 3. The voicemail message player has several options for playback:
  - Play/Pause: Tap **Play/Pause** icon to start and stop the voicemail message playback.
  - Speaker: Tap to use the speaker phone to play the message.
  - Call: Tap to call the party back.



。

Speech-bubble: Tap to message the party back.

Delete: Tap to delete the message.